

Tumble dryer TD6-10



Exceptional savings and effortless use



Priority on people

Certified ergonomic design with a human-centered approach for an outstanding user experience

- · Reversable door hanging for a convenient laundry flow
- Easy access to vital parts from front and rear for simple servicing



Innovative features to save money and time, and embrace a sustainable lifestyle

Moisture Balance (optional) helps to stop the drying process at the right time to save on energy costs



Pure control

Monitor your equipment and performance from anywhere, allowing to take action and to improve your business with OnE Laundry - the personal assistant for hygiene validation management, process management and revenue management (optional)



Outstanding productivity

Dry more laundry in less time: a game-changing improvement

Reversing drum minimizes wrinkles and drying time to get an effective and even drying performance with 2 full loads per hour per pocket



Global Advanced Hygiene program package $^{\rm I}$ with proven log 6 reduction $^{\rm II}$ disinfection of textiles through the laundry process, fulfilling the criteria of all local approved standards

- program is available in the standard library of gas and electric heated dryers, excluding products for specific segments where temperature is not controllable
 log of reduction equals to 99,9999% viral infectivity reduction. The efficacy of reduction of SARS-CoV-2 and other pathogens in the process is confirmed by RISE (The Research Institute of Sweden) on the basis of Electrolux Professional laboratory data



Images shown are a representation of the product only and variations may

Other options

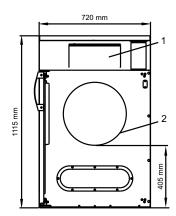
- Stainless steel base frame, front and drum
- Connectable to booking-/payment system or coin meter

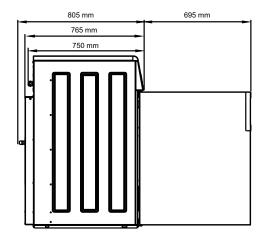
Main specifications		Т	D6-10	
Rated capacity, filling factor 1:18	kg / Ib	10.6 / 23		
Rated capacity, filling factor 1:22	kg / Ib	8.6 / 19		
Drum, volume	litre	190		
Drum, diameter	ø mm	680		
Heating alternatives:				
EI	kW	6.0 / 8.0		
Consumption data		EI 6.0 kW	EI 8.0 kW	
Total time	Min	39	30	
Energy consumption	kWh	4.43	4.03	
Evaporation	g/min	111	143	
Energy water evaporation	kWh/l	0.93	0.93	

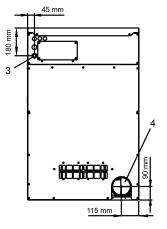
At rated capacity 1:22, 100% cotton load at 50% initial moisture dried to 0%.

Electrical connections					
Heating alternative	Main voltage	Hz	Heating power kW	Total power kW	Recommen- ded fuse A
Electric heated	220-240V 1/1N~	50/60	6.0/8.0	6.4/8.4	32/50
	220-230V 3~	50/60	6.0/8.0	6.4/8.4	20/25
	220-240V 3~	50/60	6.0/8.0	6.4/8.4	16/25
	380-415V 3N/3~	50/60	6.0/8.0	6.4/8.4	10
	440V 3~	60	6.0/8.0	6.4/8.4	10/16
	480V 3~	60	6.0/8.0	6.4/8.4	10/16
	115V 3~	60	4.1	4.5	25

Air connections		TD6-10
Air outlet	ø mm	125
Evacuated air, 6.0 kW	m ³ /h	270
Evacuated air, 8.0 kW	m ³ /h	290
Pressure drop, 6.0 kW	Max. Pa	380
Pressure drop, 8.0 kW	Max. Pa	350
Sound levels		
Sound power/pressure level at drying ¹	dB(A)	67/53
Heat emission		
% of installed power, max		15
Shipping data ²		
Weight	net, kg	99
Shipping volume	m^3	0.83
 Operating panel Door opening, ø 400 mm 	3. Electrical connection4. Exhaust connection	







Sound power levels measured according to ISO 60704.
 Average data. Crated weight/shipping volume depends on configuration. Please contact logistics for exact measures. Silver grey and dark blue color samples can be ordered on part number 472998313.