

## Modular Cooking Range Line EVO700 Full Module Electric Bain Marie Top

ITEM #		
MODEL #		
NAME #		
SIS #		
AIA#		



372145 (Z7BMEHB00N)

Electric bain-marie top with 1 GN 2/1 well

372097 (Z7BMEHB000)

Electric bain-marie top with 1 GN 2/1 well

## **Short Form Specification**

### Item No.

To be installed on open base installations, bridging supports or cantilever systems. Maintains cooked food at serving temperature by using hot water inside the well. Water temperature controlled by thermostat with maximum temperature of 90 °C. Exterior panels in stainless steel with Scotch Brite finish. One piece pressed work top in 1.5 mm thick stainless steel. Right-angled side edges to allow flush-fitting junction between units.

### **Main Features**

- Unit to be mounted on open base cupboards, bridging supports or cantilever systems.
- Bain Marie used for keeping cooked food at serving temperatures using hot water.
- Incoloy armoured heating elements positioned beneath the base of the well.
- Water basin is seamlessly welded into the top of the appliance.
- Filling water level is plate-marked on the side of the well.
- · Unit to feature manual refill of well.
- Water temperature controlled by thermostat with maximum temperature value of 90 °C.
- Basin drained by tap on the front of the machine.
- All major compartments located in front of unit for ease of maintenance.
- Suitable for countertop installation.

### Construction

- All exterior panels in Stainless Steel with Scotch Brite finishing.
- One piece pressed 1.5 mm work top in Stainless steel.
- Model has right-angled side edges to allow flush fitting joints between units, eliminating gaps and possible dirt traps.

APPROVAL:



# Modular Cooking Range Line EVO700 Full Module Electric Bain Marie Top

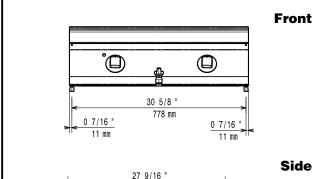
# **Optional Accessories**

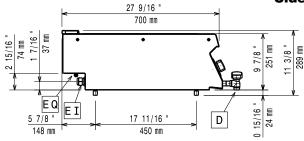
Junction sealing kit	PNC 206086	
<ul> <li>Support for bridge type installation, 800 mm</li> </ul>	PNC 206137	
<ul> <li>Support for bridge type installation, 1000 mm</li> </ul>	PNC 206138	
<ul> <li>Support for bridge type installation, 1200 mm</li> </ul>	PNC 206139	
<ul> <li>Support for bridge type installation, 1400 mm</li> </ul>	PNC 206140	
<ul> <li>Support for bridge type installation, 1600 mm</li> </ul>	PNC 206141	
Frontal handrail 800 mm	PNC 206167	
<ul> <li>Large handrail (portioning shelf) 800 mm</li> </ul>	PNC 206186	
Frontal handrail 1200 mm	PNC 206191	
<ul> <li>Frontal handrail 1600 mm</li> </ul>	PNC 206192	
<ul> <li>Right and left side handrails</li> </ul>	PNC 206240	
• Chimney upstand, 800 mm	PNC 206304	
• 2 side covering panels, height 250 mm, depth 700 mm	PNC 206320	
• Drilled false bottom for bain-marie, 1 module	PNC 921623	
Water filling tap for bain-marie top	PNC 921627	





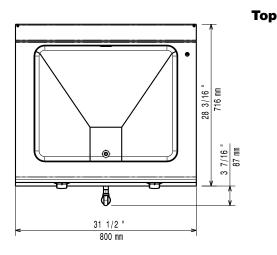
# Modular Cooking Range Line EVO700 Full Module Electric Bain Marie Top





**D** = Drain

EQ = Equipotential screw



### **Electric**

Supply voltage:

**372145 (Z7BMEHB00N)** 230 V/3 ph/50/60 Hz **372097 (Z7BMEHB000)** 380-400 V/2N ph/50/60 Hz

Total Watts: 3 kW

Predisposed for:

#### Water:

Water Drain:

**372145 (Z7BMEHB00N)** 50 mm

## **Key Information:**

Usable well dimensions (width): 630 mm
Usable well dimensions (height): 156 mm
Usable well dimensions (depth): 510 mm

Thermostat Range: 30 °C MIN; 90 °C MAX

Net weight:27 kgShipping weight:40 kgShipping height:540 mmShipping width:820 mmShipping depth:860 mmShipping volume:0.38 m³

If appliance is set up or next to or against temperature sensitive furniture or similar, a safety gap of approximately 150 mm should be maintained or some form of heat insulation fitted.

Certification group:

**372145 (Z7BMEHB00N)** N7BE1 **372097 (Z7BMEHB000)** N7BE

